















Let's Fish – Poll #1

Poll: 1 Please check the box that mostly applies to you.

- ☐ I am a current operator of the Experience Fishing Program.
- □I am interested in becoming an operator of the Experience Fishing Program.
- ☐ I am interested in learning more about the Experience Fishing program.

Experience Fishing



- > Combines a new experience
- ➤ Opportunity to discover and explore all the things **Northern Ontario** has to offer.



Experience Fishing Promotional Video

Experience Fishing



















Let's Fish – Poll #2

Poll #2: My current markets include: (Click all that apply)

- ☐ Avid Anglers
- New Canadians
- ☐ Children/Youth
- **□**Millennials
- □Women





New Canadians



Children/Youth



Women



Millennials

ACCESS NEW MARKETS



Experience Fishing

As an Experience Fishing Program Operator you will receive:

- > Program assistance and business development support
- ➤ Basic fishing kits
- ➤ Marketing materials and resources
- ➤ Online training and resources
- > Increased marketing exposure







Congratulations!

Officially completed the Experience Fishing program!

You have tied knots, baited hooks, casted lines, and now ... you are HOOKED ON FISHING!





















TYPES OF REELS



Spincast:

A closed-face reel. This reel is often used on children's designs because it is the easiest reel to use, however, not very accurate.

Baitcasting:

This reel is not usually used for beginners. It is used with heavy bait and lures and requires strict line control.

Spinning Reel:

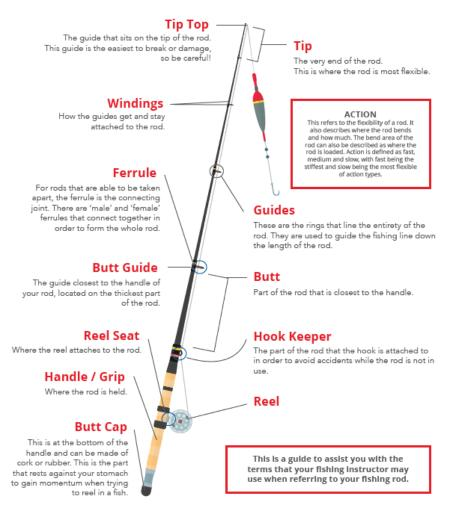
Considered the most popular and is open-faced. This reel is easier to use than baitcasting and more accurate than a spincast reel.

DRAG

Is a setting on the reel to determine how much resistance a fish feels when it is hooked. Determining the drag is a fine science since tiring out the fish is desired, but making the drag too tight causes the risk of damaging or breaking the line.



PARTS OF A FISHING ROD




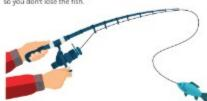


HOW TO CATCH A FISH



Pull the fish in by pumping and lifting the rod vertically while reeling in the line. Make sure to keep the line tight so you don't lose the fish.




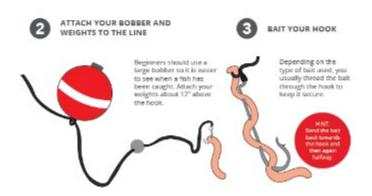







HOW TO CATCH A FISH







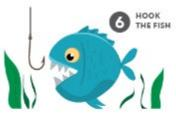
HOW TO CATCH A FISH





You can reel in the line slowly while lightly jerking the line to simulate the movement of live balt. However, do not immediately start reeling back as soon as you've cast.

HINT: Sit quictly as fish can get startled by loud neises.



After you feel a tug on the line, you will want to do a quick jerk backwards and up. This will secure the fish on the hook.



GETTING A FISHING LICENSE

In order to fish in Ontario's lakes and rivers, you will need to obtain a fishing licence. We have outlined the steps, required information and costs associated with obtaining an Ontario Fishing Licence. Consult with your accommodation provider to see if they have the ability to sell you an Ontario Fishing Licence. They can also assist with determining what licence is right for you. If your accommodation provider does not have the ability to issue a license, be sure to ask where you can get a license.

- You need to first purchase an Outdoors Card. You can apply online at www.huntandfishontario.com, or by phone at 1-800-288-1155, or by visiting the nearest Service Ontario location. For a list of locations, please visit https://www.ontario.ca/travel-and-recreation/hunting-and-fishing-licence-issuers. The Outdoors Card is required for people between the ages of 18-65 years old and is valid for 3 years.
- At the time that you purchase your outdoors card, you can also apply for your Ontario Fishing Licence. To obtain your Fishing Licence you can apply online at www.huntandfishontario.com, or by phone at 1-800-288-1155, or by visiting the nearest Service Ontario location. The Ontario Fishing Licence is required for people between the ages of 18-65 years old and is valid for 1 or 3 years.

What information is required to obtain a licence?

First and last name

Date of birth



Mailing and residential address

Height and eye colour

breakdown of the costs for an Ontario resident to purchase an Outdoors Card and Fishing Licence.

2019 PRICING GUIDE	
Outdoors Card	\$9.68
3-year sport fishing licence tag	\$90.07
3-year conservation fishing licence tag	\$51.09
1-year sport fishing licence tag	\$30.02
1-year conservation fishing licence tag	\$17. 03
1-day sport fishing licence (You don't need an Outdoors Card) Valid for 1 calendar day starting at 12:00 midnight	\$13.80

PLEASE NOTE: these prices are subject to change so please visit www.ontario.ca/page/fishing-licence-fees-ontario-residents to ensure the information is still accurate.

What is the difference between the conservation and sport fishing licence? Conservation Fishing Licence Reduced catch limits.

Sport Fishing Licence Normal catch limits.

Please see below a




Water shoes

PREPARING FOR YOUR TRIP

We have created a list of basic packing requirements to ensure that you are fully equipped and comfortable during your visit with us and during your fishing experience.

GENERAL PACKING LIST		
Clothing and personal items (layers are best) Rain suit Rain boots Soap, shampoo & toiletries Camera, film & batteries Small first aid kit Charcoal and lighter fluid for grill	Sunscreen Insect repellent Sunglasses Hat Fishing License Groceries (Check with accommodations on meal options)	
You may also want to bring (but is not necessary)		
GPS Cell phone and charger Waterproof bag to transport items in a boat Fishing rods and reels	☐ Tackle box (especially jigs) ☐ Fillet knife and sharpener ☐ Pliers ☐ Fish scale	
CLOTHING & ESSENTIALS Ensure you check the weather in the days leading up to your trip for forecast details. We suggest		
that you plan your fishing clothing for all weather conditions. Layers that can be added or subtracted are best.		
FISHING CLOTHING - COOL WEATHER		
Quality rain gear Waterproof footwear Heavy shirt & socks Insulated underwear	Insulated gloves and hat Layers – Windbreaker, Hoodie, Fleece Heavier jacket (recommended in early spring or late fall)	
FISHING CLOTHING - WARM WEATHER		
Shorts T-shirts Tennis shoes	Remember to bring casual clothes and an extra pair of shoes for dining in the lodge and enjoying other activities available on-site.	

Fishing Kits




Fishing Kits



Fishing Kits



Marketing & Promotion





https://www.facebook.com/ExperienceFishingON/

Program Requirements

- > Complete training modules on key business topics:
 - Cultural Awareness
 - Customer Service
 - Social Media
 - Experiential Packaging
- > Create an Experience Fishing Package to market to new markets
- > Develop marketing strategies to showcase the Experience Fishing Program



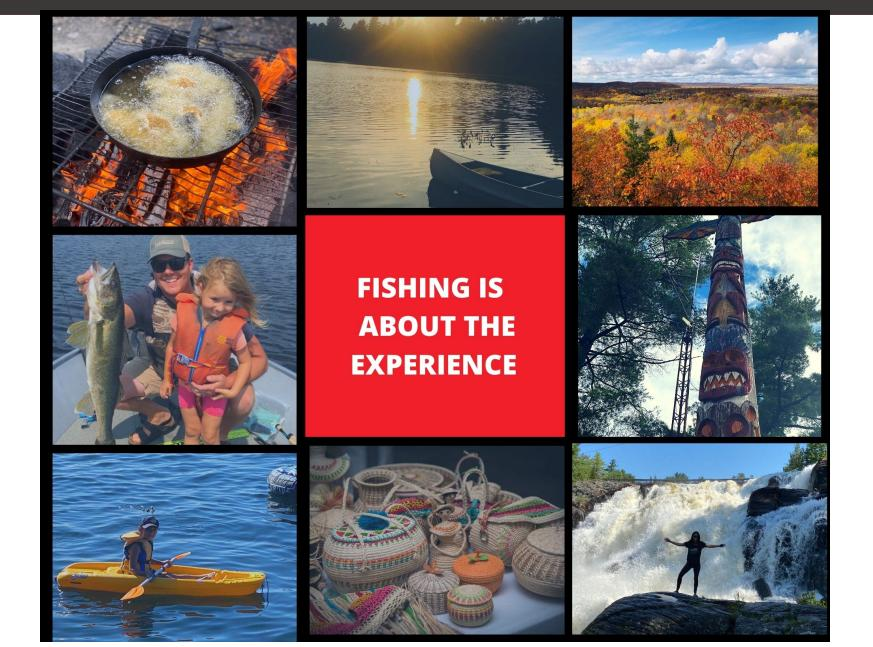
Training





EXPERIENTIAL TRAVEL PACKAGING

Experiential Travel Package



Let's Fish – Poll #3


Poll #3: I currently offer experiential fishing packages.

☐ Yes

□No















Share the Experiences





Angling Algoma

@AnglingAlgoma

Home

About

Services

Reviews

Photos

Videos

Posts

Community

Create a Page





Angling Algoma April 22 at 11:22 AM · 🕙

So many great memories made last year!! Hoping we get to see our great guests again this summer. Thank you Experience Fishing for giving back and helping out the kiddo's on my boat last season.

#experiencefishing #takeakidout #algoma

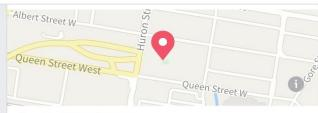
Ontario Travel Algoma Kinniwabi







Send Message



(705) 943-5286

Send Message

www.anglingalgoma.com

Fishing Store

Price Range \$\$

Hours Always Open

Suggest Edits

Page Transparency

See More

Facebook is showing information to help you better understand the purpose of a Page. See actions taken by the people who manage and post content.

Page created - June 9, 2017

English (US) · Français (Canada) · Español · Português (Brasil) · Deutsch



Privacy · Terms · Advertising · Ad Choices ▷ · Cookies · More -Facebook @ 2020

Share the Experiences



#ExperienceFishing



#DiscoverON















lodgeeightyeight Great catch Anne!

July 24, 2019



#GoFishinginOntario







Fast Track to Succes



FAST TRACK TO SUCCESS

TEN's Fast Track to Success (FTS) is a one-on-one coaching program, delivered by a skilled consultant retained by Tourism Excellence North (TEN) – called a TEN Specialist.

No cost to Experience Fishing Operators



tourismexcellencenorth.ca

Accomplishments

- 12 Northwest
- 14 Algoma
- 15 Northeast
- Experience Fishing Livestream Derby
- ➤ 30-minute episode with FishON!
- ➤ Michael's Family Fishing Getaway



Program Ambassadors

Ambassador Video

Program Ambassadors

Northwest

Algoma

Northeast



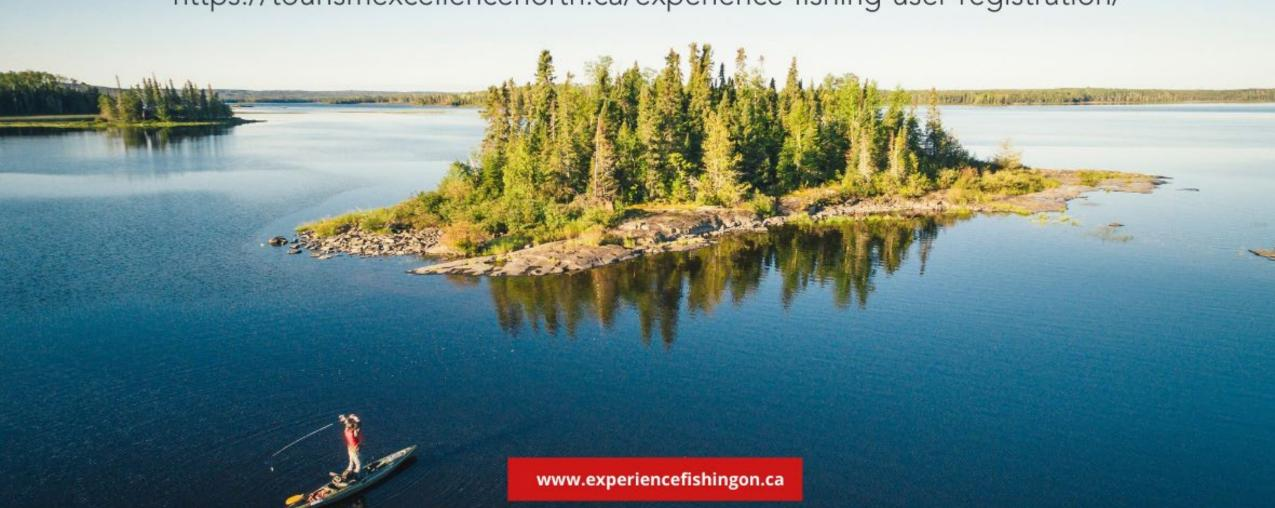




Next Steps



https://tourismexcellencenorth.ca/experience-fishing-user-registration/



66

The act of fishing transports us to a special world, and a state of mind, where we are free.

Fennel Hudson





Thank You





Thank you to our program champions for all of the support!



Thank You

Questions?

» experiencefishingon.ca



Facebook: @ExperienceFishingON



Instagram: experience.fishing

